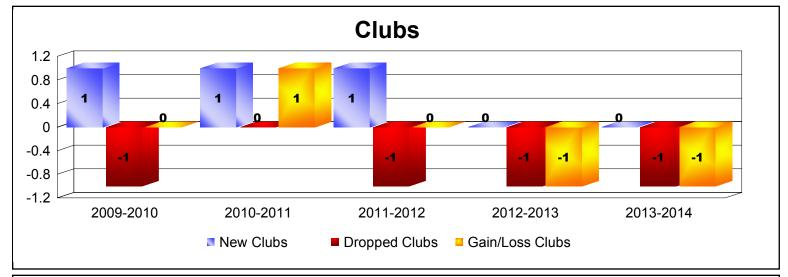
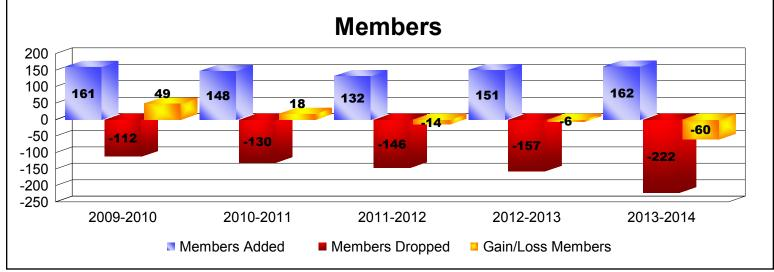
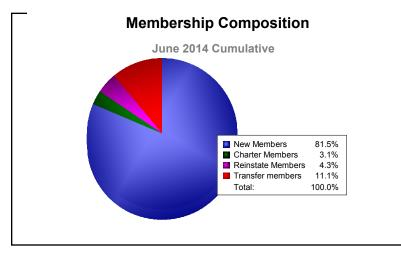
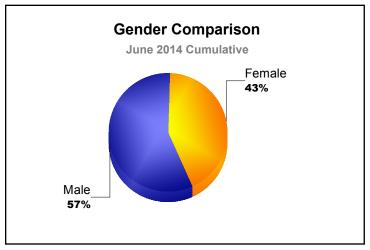
District 201W1 As of June 2014 Cumulative

Year	New Clubs	Dropped Clubs	Gain/ Loss Clubs	New Members	Charter Members	Reinstate Members	Transfer Members	Total Member Added	Total Members Dropped	Gain/ Loss Members
2009-2010	1	-1	0	122	23	1	15	161	-112	49
2010-2011	1	0	1	99	21	8	20	148	-130	18
2011-2012	1	-1	0	96	20	7	9	132	-146	-14
2012-2013	0	-1	-1	125	0	7	19	151	-157	-6
2013-2014	0	-1	-1	132	5	7	18	162	-222	-60
Average	1	-1	0	115	14	6	16	151	-153	-3









MBR0065 Page 1 of 1 9/2/2014 12:32:54PM